



Maximizing TINCheck

Tools, Tips, and Time-Saving Tactics

Today's Speakers

Jennifer Richmond

Product Owner, Sovos

Brock Sorensen

Product Marketing Manager, Sovos Disclaimer

Sovos does not provide tax, legal, or accounting advice.

- This webinar has been prepared for informational purposes only, and is not intended to provide, and should not be relied on for, tax, legal, or accounting advice.
- You should consult your own tax, legal, or accounting advisors before engaging in any transaction.







1 Why TINCheck Matters


Overview of TINCheck Solutions

Time Savings Tactics & Tips

04 TINCheck Demo

01

Why TINCheck Matters



The High Stakes of Tax Identity Management Errors

IRS Penalties

- Up to \$330 per recipient.
- Penalties can also come from states, up to millions per year.

B-Notices & Backup Withholding

 Handling IRS B-Notices and P-Notices internally can me timely and costly for your team.

Delayed or Rejected 1099s

Inaccurate or late 1099
 reporting can cause penalties,
 internal confusion and time
 consumption, and focus away
 from core business.

Time Consuming Error Corrections

 Correcting errors manually can take hundreds of internal hours away from your team.

Where Identity Verification Goes Wrong

Name/TIN Matching Pitfalls

Onboarding



- Not TIN validating upon onboarding
- Not collecting a W-9 form

Vendor Entry



- Storing in an outdated database
- Not validating with Bulk TIN at least 1x annually

1099 Reporting



- Outdated reporting process
- Real-Time validations for errors (within Bulk TIN check)

Beyond 1099 Reporting

Where TIN checking is helpful in your business processes

New Vendor Onboarding

 New vendors and/or customers should always be verified upon employment

High Volume Payee / Payer Systems

 For high volume onboarding, TINCheck API can be built into your existing process

Supplier Vetting

- Verify accurately against the Death Master File, Office of Foreign Asset Control List, and 20+ global databases
- Reduce fraud and protect your business from illegitimate people

Audits & Clean-Ups

 Bulk TIN check your recipient list at least 1x per year to save from B-Notices and penalties later in 1099 reporting season



02

Overview of TINCheck Solutions



One Platform, Three Ways to Match

Real-Time TIN Matching

- Single Check, Instant Results
- SSN, EIN, and ITIN Verification
- Choose from monthly or pay-as-you-go plans
- Checks against the IRS, DMF, OFAC, and 20+ global databases and watchlists.
- Cache Database as an IRS backup*

Bulk TIN Matching

- Check your entire vendor list at one time.
- Recommended for audits and annual clean-up.
- Reduce IRS penalties

TINCheck API

- Build an automated verification process within your existing system
- Verify identities real-time upon onboarding, eliminating manual work



Advantages of Real-Time TIN Matching

Ability to Incorporate into Upstream Process

- Vendor Onboarding Processes
- Direct Seller Onboarding Processes
- Customer Onboarding processes

Improves Payee Experience

- Eliminates backup withholding from future payments
- Reduces fraudulent activity

Minimize Risk of Financial Penalties

• Can correct errors ahead of getting hit with corrections or "B" notices



Advantages of Bulk TIN Matching

Keeps Data Clean Year-Round

- Spring & Fall Bulk Checks recommended
- Ensures timely corrections of mismatched information

Improves Payee Experience


- Eliminates backup withholding from future payments
- Reduces fraudulent activity

Checks Your Data All at Once

• Can correct errors and corrections needed ahead of 1099 filing season

03

Tips & Tactics for TINCheck



Common Mistakes & Missed Opportunities

Only Using Real-Time TIN

- Bulk TIN allows for an easy mass re-check with filtered results to understand where errors are
- Bulk TIN can save time, eliminate errors for reporting season, and penalties later in the year.
- Bulk TIN can be added to any account within the TINCheck interface

Not Checking All Vendors

- Every vendor or customer you onboard should be validated upon hire
- Collecting a W-9 and verifying information immediately not only saves you from penalties but also can eliminate fraud

Ignoring Watchlist Screenings

- TINCheck is fully customizable, so you can see only what you need to.
- Only certain 1099's should be matched against, but with TINCheck you can match information against the DMF, OFAC and other lists.

Time-Saving Tips for Fall

Fall Bulk TIN Check

• Verify all of your vendors in late summer / early fall to ensure you have enough time to collect information before reporting season.

Implement TINCheck API

- If you onboard customers at a high volume, use our API for a streamlined process.
- TINCheck API is offered to all TINCheck customers, no additional charge.

Respond to B-Notices

• If you receive B-Notices, ensure you are soliciting a W-9 and verifying the correct information immediately to eliminate any financial penalties

Create a Pre-Season Checklist

- Assign roles within your team to ensure you know who is responsible for what.
- Give TINCheck access to those who may need it.





04

TINCheck Demo



6 Q&A





Thank You